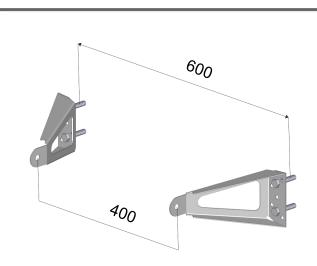
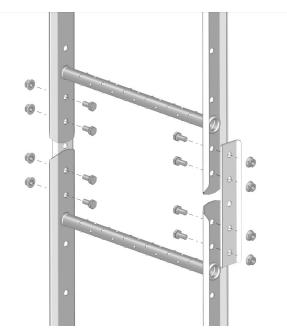
Assembly Instruction Cat Ladder

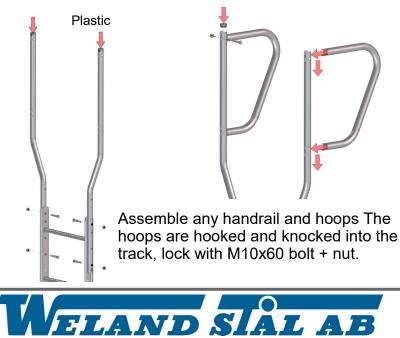
MA1601

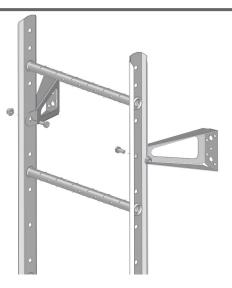


Install the top pair of brackets using suitable bolting material. See MA1001 Loading table for more info.

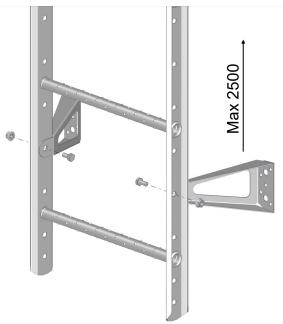


Join the ladders together using joint plate and 4 M10x20 bolts + nuts.





Assemble the ladder in the top pair of brackets using 2x M10x20 + nut and make sure the top rung is **at least 30 mm above the roof edge.**



Install the remaining brackets with max. c/c distance of 2500 mm.



Industrivägen 1 523 90 Ulricehamn info@welandstal.se Tel. 0321-261 60 Fax. 0321-167 10 www.welandstal.se